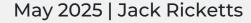


Housing Data

Tracking delivery progress

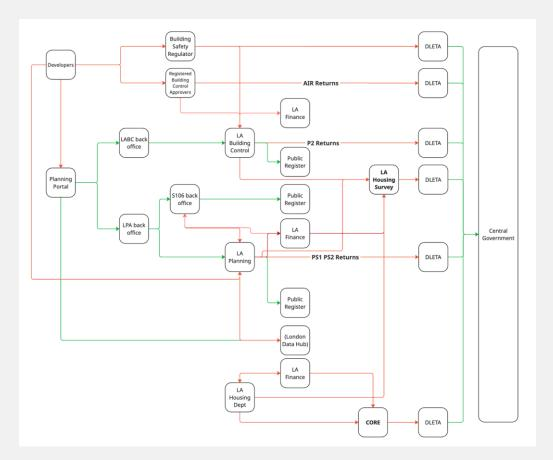


01 Who's counting?

02 Net additional dwellings

Housing Data

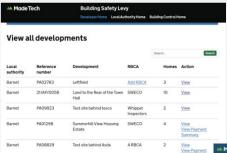
The current journey for reporting housing delivery data, duplicated for every local authority



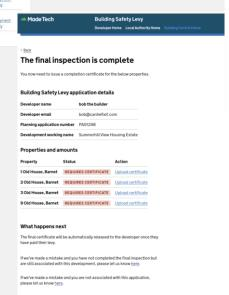
03 A better way?

04 Prototype and test ...

__ Prototype



< Back	ne Det	aile							
HOI	ne Det	aits							
Please fill out the details for each property by clicking 'Update details':									
Home	Drawing Reference	Tenure	GIA (sqm)	Levy Charge	Start Date	Completion Date	Actions	Status	Pay?
Home 1	HDJ2123F	Open Market	50	£5000	10/02/2025	13/02/2025	Update Details	Completed	✓
Home 2	HDJ2124F	Open Market	50	£5000	10/02/2025	13/02/2025	<u>Update</u> <u>Details</u>	Completed	✓
Home 3	HDJ2125F	Open Market	39	£5000			<u>Update</u> <u>Details</u>	NOT STARTED	
Home 4	HDJ2126F	Affordable	55	£0			Update Details	NOT STARTED	
Home 5	HDJ2127F	Affordable	60	£0			Update Details	NOT STARTED	
Home 6	HDJ2128F	Affordable	55	£0			<u>Update</u> Details	NOT STARTED	
Home 7	HDJ2129F	Shared Ownership	65	£50000			<u>Update</u> <u>Details</u>	NOT STARTED	
Home 8	HDJ2130F	Shared Ownership	65	£50000			Update Details	NOT STARTED	
Home 9	HDJ2131F	Open Market	100	£50000			Update Details	NOT STARTED	
Home 10	HDJ2132F	Open Market	100	£50000			<u>Update</u> Details	NOT STARTED	

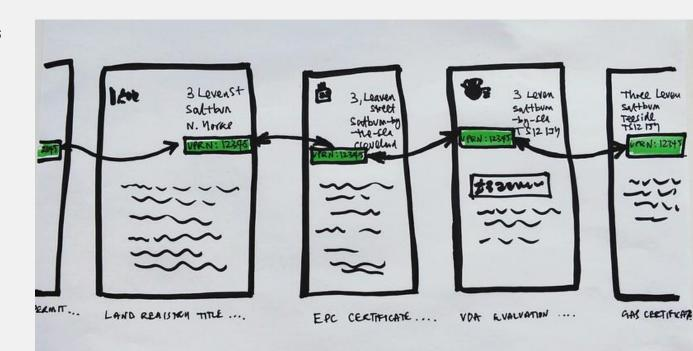




05 ... and learn

The UPRN

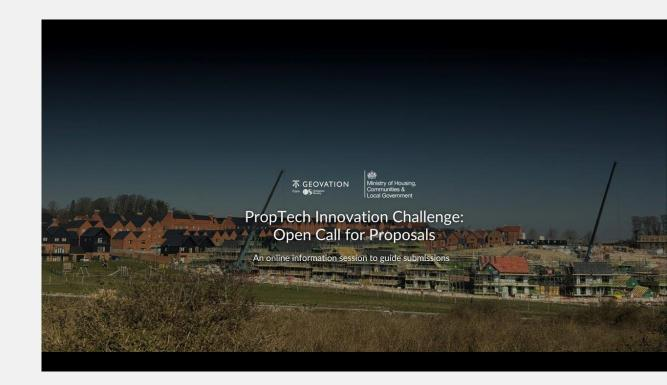
The key to enabling this and making the data value is using the UPRN



06 So what?

07 What's next?

___ Geovation Challenge



Geovation Challenge

Partners









Local Authorities	Stakeholders	Stakeholders	
Doncaster	Geoplace	VU.CITY	
Reading LB Camden	Home Builders Federation	CaSHE (TBC)	
LB Carriaeri	Assure Building		



Thank you

jack.ricketts@madetech.com